

Journal of Scientific Research and Reports

Volume 30, Issue 9, Page 227-233, 2024; Article no.JSRR.122022 ISSN: 2320-0227

Evaluating the Nutritional Value of Dehydrated Green Leafy Vegetables (Bengal Gram, Fenugreek, and Spinach)

Anchal Singh a++*

^a Department of Home Science, Jai Prakash Mahila College Chapr (Jai Prakash University Chapra), Bihar, India.

Author's contribution

The sole author designed, analysed, interpreted and prepared the manuscript.

Article Information

DOI: https://doi.org/10.9734/jsrr/2024/v30i92347

Open Peer Review History:

This journal follows the Advanced Open Peer Review policy. Identity of the Reviewers, Editor(s) and additional Reviewers, peer review comments, different versions of the manuscript, comments of the editors, etc are available here: https://www.sdiarticle5.com/review-history/122022

Original Research Article

Received: 17/06/2024 Accepted: 19/08/2024 Published: 29/08/2024

ABSTRACT

The present study investigated the nutritional composition of dehydrated spinach, fenugreek, and Bengal gram leaves. For the development of leaf powder, the green leafy vegetables (GLVs), were steam blanched for 2 min after pretreatment and dried in an oven at 80 °C for 8 h. The dehydrated samples were analyzed for selected proximate constituents, vitamins, minerals, antinutrients, and iron. Among all the dehydrated leaves powder BLP contains the highest (24.39%) crude protein followed by SLP (24.79) and FLP (23.0%). The β -carotene of BLP (Bengal gram leaves powder), FLP (Fenugreek leaves powder), and SLP (Spinach leaves powder) were found to be 48890, 22401, and 54911 µg/100g respectively. The total iron content in the dehydrated leaves i.e. BLP, FLP, and SLP was estimated as 111.33, 96.7, and 80.83 mg/100g. Dehydration is the simplest and

++Assistant Professor;

*Corresponding author: E-mail: aanchalsingh.singh@gmail.com;

Cite as: Singh, Anchal. 2024. "Evaluating the Nutritional Value of Dehydrated Green Leafy Vegetables (Bengal Gram, Fenugreek, and Spinach)". Journal of Scientific Research and Reports 30 (9):227-33. https://doi.org/10.9734/jsrr/2024/v30i92347. most convenient technology for preserving GLVs, especially when they are abundantly available. Dehydrated GLVs are a concentrated natural source of micronutrients and can be used in product formulations. Adding traditional foods with dehydrated GLV can be a sustainable food-based approach to combating micronutrient malnutrition.

Keywords: β-carotene; Bengal gram leaves; dehydration; fenugreek; green leafy vegetables (GLVs); iron; micronutrient and spinach.

1. INTRODUCTION

Since the Green Leafy Vegetables (GLVs) are the treasure house of micronutrients especially iron and calcium, owing to their high moisture content, it is perishable and unavailable during the entire season. Every day having animal food is not possible in our daily traditional custom, so we all rely on daily intake of micronutrients from green vegetables. In the present scenario, when the prevalence of malnutrition is increasing, there is a need to highlight the nutritional value of green leafy vegetables. Regular consumption of such vegetables can free from various consequences of malnutrition. It can improve the health condition. Our country. India has been blessed with a wide variety of inexpensive green leafy vegetables which are rich in various micronutrients such as carotenoids and iron. Navarrete et al. [1] studied "eight traditional vegetables usually produced in southern Chile (pea, corn, carrot, leek, spinach, chard, coriander, and parsley) and were characterized in terms of their nutritional composition to evaluate their potential as lyophilized natural ingredients and reported that Green leafy vegetables were an excellent source of proteins and dietary fibers as well as vitamins (ascorbic acid, choline, alpha-tocopherol, and niacin), (calcium, phosphorus, minerals and iron), carotenoids and polyphenols. Among the eight vegetables assessed, spinach exhibited a more balanced nutritional profile".

"The use of Bengal gram leaves, spinach, and fenugreek leaves can eradicate the micronutrient deficiencies. The nutritional composition of spinach leaves was estimated as moisture (92.1%), protein (2.0%), fat (0.7%), ash (1.7%), fiber (0.6%), carbohydrates (2.9%) and energy (26%)" [2]. "The nutrient content of Bengal gram leaves indicated that the protein, calcium, and iron content in Bengal gram leaves was 5.80 g/100 g, 337.56 mg/100 g, and 22.34 mg/100 g respectively" [3]. "Among the leaves of amaranth, cauliflower, mint coriander, and carrot, the Bengal gram leaves have the highest content of ascorbic acid, β - carotene, and total iron" [4-6].

"Green leafy vegetables are available at low cost or no cost during the season. Owing to high moisture content, green leafy vegetables are highly perishable and are sold at throwaway prices in the peak season resulting in heavy losses to the growers due to the non-availability of sufficient storage, transport, and proper processing facilities at the production point" [7]. Arasaretnam [8] investigated "the Nutritional and mineral composition of selected green leafy vegetables and reported that the green leafy vegetables contain a considerable amount of essential micronutrients in addition to the presence of high amounts of vitamin C. The results also indicate that the high intake of GLVs could provide the nutritional requirements necessary for normal growth thus giving adequate protection against diseases arising from malnutrition".

"Dehvdration is one of the traditional methods of preservation, which converts the food into a lightweight, easily transportable, and storable product. The advantage of this method is that it can be easily converted into fresh-like form by rehydrating and can be used throughout the year. It facilitates the utilization of dried leaves in other parts of the country or world where this vegetable is unavailable in plenty. In addition to increasing variety in the menu, and reducing wastage, labor and storage space, dehydrated vegetables are simple to use and have longer shelf life than fresh vegetables" [9]. "Dehydration influences the nutrient composition of green leafy vegetables. On dehydration of Amaranthus gangeticus, Chenopodium album, Centella asiatica. Amaranthus tricolor and Trigonella foenum-graecum little effect on the proximate, mineral, and antinutrient content of the GLV were estimated. Among the vitamins, retention of ascorbic acid was 1-14 percent, thiamine 22-71 percent, total carotene 49-73 percent, and βcarotene 20-69 percent respectively, of their initial content. Dialyzable iron and calcium in the fresh vegetables ranged between 0.21-3.5 mg and 15.36-81.33 mg/100 g respectively, which 0.05-0.53 mg reduced to and 6.94 -58.15 mg/100 g on dehydration" [10]. Special

emphasis should be placed on the consumption of locally available green leafy vegetables during the season and on ensuring their preservation at the household level as they are affected by the ecological setting. The present study evaluated the nutritional value of dehydrated commonly consumed leafy vegetables i.e., spinach, fenugreek, and Bengal gram.

2. METHODOLOGY: DEVELOPMENT OF GREEN LEAVES POWDER

- 2.1 Dehydration of Green Leafy Vegetables (GLVs)
 - Selection and Procurement of Green Leafy Vegetables: Three green leafy vegetables (GLVs) i.e. Bengal gram leaves (*Cicer arietinum*), Fenugreek leaves (*Trigonella corniculata*) and Spinach leaves (*Spinacia oleracea*) were selected for dehydration and procured from the local market.
 - Sorting and Washing of Green Leafy Vegetables: The green leafy vegetables were sorted with tender stems and healthy leaves. Selected GLVs were washed thoroughly by dipping them in water for one minute. The procedure was repeated till the vegetables are devoid of dirt and soil.
 - Blanching and Dehydration of Fresh Leaves: Leaves were blanched (enclosed in muslin cloth) in a stainless steel pan for 2 minutes at 80°C and dried in a cabinet (tray) dryer at 50±5°C for 8 hours.
 - Storage of Dehydrated Green Leaves: The dehydrated green leafy vegetable was packed in low-density polythene bags and stored in an airtight container for further use.

2.2 Nutritional Analysis

The fresh green leafy vegetables (GLVs) and dehydrated GLVs were analyzed for the following

components to study the effect of dehydration. Moisture, ether extractives, and ash (minerals) were estimated by standard methods [11]. Total iron was analyzed by colorimetric method using $\alpha - \alpha$ bipyridyl [12] and calcium by the method of AOAC [11]. Insoluble and soluble dietary fiber was analyzed by the separation of non-starch polysaccharides by the enzymatic gravimetric method. Ascorbic acid was estimated by the visual titration method of reduction of 2, 6—di chlorophenol-indophenol dye. Total carotene was extracted in acetone; β -carotene was separated by column chromatography and estimated colorimetrically (Ranganna 1986).

Double glass-distilled water was used to prepare the analysis's reagents. All chemicals used for the study were of analytical grade.

2.3 Statistical Analysis

The data presented represents the mean of quadruplicate analysis, standard deviation was computed to assess the variation between the replicate values.

3. RESULT AND DISCUSSION

3.1 Proximate Composition

The proximate composition of dehydrated GLVs is presented in Table 1. The moisture content of Bengal gram and fenugreek leaves powder was found to be 7.87 and 9.16 per cent. This is in good agreement with Kaur [13] who reported the moisture content of Bengal gram leaves to be 6.87 per cent. Bedi [14] reported the 5.9 per cent moisture content in spinach on DM basis. Among all the dehydrated leaves powder BLP contain highest (24.39%) crude protein followed by SLP (24.79) and FLP (23.0%). Kaur [13] reported 21.4 per cent crude protein in BLP. Bedi [14] also reported higher protein content in spinach as 26.2 per cent, whereas Punia et al. [15] found protein content in amaranthus and Khondhara leaves as 20.3 and 22.6 per cent respectively.

Table 1. Proximate composition of dehydrated GLVs (g/100 g, DM basis)

Ingredients	Moisture	Protein	Fat	Ash	Fiber	CHOs	Energy (kcal)
Bengal gram leaves powder (BLP)	7.87±0.25	24.39±1.3	3.27±0.78	11.83±1.53	11.89±0.93	48.71	321.11
Fenugreek leaves powder (FLP)	9.16±0.66	23.0±1.31	3.07±0.04	11.89±0.39	14.22±0.72	47.82	317.23
Spinach leaves powder (SLP)	6.21±0.5	24.79±0.94	3.28±0.63	12.39±0.56	9.4±0.54	50.14	301.08

The fat content was found to be highest in SLP (3.28%) followed by BLP (3.27%) and FLP (3.07%). Punia et al. [15] reported 4.55 per cent fat in Khondhara leaves on dry weight basis. whereas Reema et al. [16] reported higher content in dried cauliflower leaves as 7.7 per cent. Kaur [13] reported the highest fat content in BLP (5.9%).

Crude fiber of raw ingredients was found to be in range of 0.66 to 14.22 per cent, being lowest in tomato and highest in FLP, followed by BLP (11.89%) and SLP (9.4%). The results were supported by Kaur [13] who found the fiber content of BLP as 14.5 per cent. Lakshmi and Vimla [17] observed that the fiber content of green leafy vegetables varied from 6.8 to 13.97 per cent on a dry matter basis. The fiber content of Bengal gram was observed as 4.07g fiber/100g on a dry matter basis by Bhamma [18]. Waseem [19] studied dehydrated spinach powder's nutritional characterization and food value-addition properties. The results suggested that spinach powder holds 8.2% crude fiber, 19.2% protein, 1,304 mg/100 g calcium, and 40.4 mg/100 g iron. The carbohydrate content of dehydrated leaves powder was estimated to be highest in spinach leaves (50.14 g) followed by Bengal gram (48.71 g) and fenugreek leaves powder (47.82 g). The energy content is estimated to be highest in Bengal gram leaves (321.11 kcal) among all the three leaves powder.

3.2 Vitamin Content

The β - Carotene content is given in Table 2. The β-carotene of BLP, FLP and SLP was found to be 48890, 22401 and 54911 μg/100 g respectively. Yadav and Sehgal [20] observed the β - carotene content of spinach and amaranthus leaves was 2263 and 5900 µg/100g respectively. Lakshmi and Vimla [17] estimated the β - carotene content of amaranthus, curry leaves, gogu and mint and reported as 1328, 5005, 1994 and 1565 µg/100 g on fresh weight basis respectively.

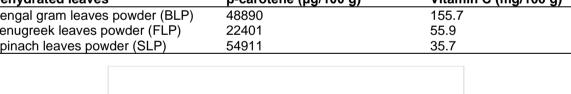
The ascorbic acid content of various raw food ingredients is given Table 2. The ascorbic acid content of raw food ingredients ranged from 0.45 to 155.7 mg/100g, being maximum in BLP followed by FLP (55.9 mg/100 g) and SLP (35.7 mg/100 g). Kaur [13] reported that 196 mg/100 g vitamin C content in BLP. Kaur and Kochar [21] reported that vitamin C content of leaves of cauliflower, radish, turnip and carrot was 97, 84, 143 and 67 mg/100g respectively.

3.3 Anti-nutritional Factors

The data on phytates, polyphenols, and oxalates is given in Table 2. The inhibitory effect of phytate on iron absorption shows that phytate is the main cause of iron inhibition. The phytate content in the three samples of the dehydrated

Dehydrated leaves	β-carotene (μg/100 g)	Vitamin C (mg/100 g)	
Bengal gram leaves powder (BLP)	48890	155.7	
Fenugreek leaves powder (FLP)	22401	55.9	
Spinach leaves powder (SLP)	54911	35.7	

Table 2. Vitamin content of dehydrated leaves (dry matter basis)



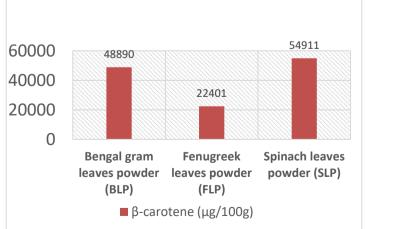


Fig. 1. β-carotene content of dehydrated leaves (dry matter basis)

Singh; J. Sci. Res. Rep., vol. 30, no. 9, pp. 227-233, 2024; Article no.JSRR.122022

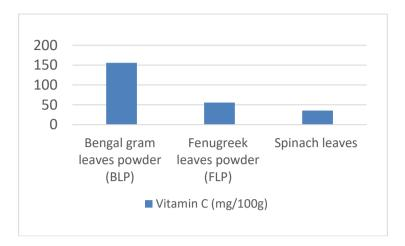


Fig. 2. Vitamin C content of dehydrated leaves (dry matter basis)

Table 3. Antinutritional factors of dehydrated leaves (mg/100 g, DM basis)

Dehydrated leaves	Phytate (mg/100 g)	Polyphenol (mg/100 g)	Oxalates (mg/100 g)
Bengal gram leaves powder (BLP)	116±0.12	330.77±0.04	257.5±0.02
Fenugreek leaves powder (FLP)	110±0.14	326.92±0.34	270±0.62
Spinach leaves powder (SLP)	128±0.15	323.08±0.64	805±0.52

leaves was in the range of 110-128 mg/100 g. Maximum phytate content (128 mg/100 g) was found in SLP and the minimum in FLP. 116 mg/100 g of phytate was found to be in BLP. A finding was similarly Kaur [13] reported phytate content in BLP as 109 mg/100 g.

The polyphenol content in the three samples of the dehydrated leaves was estimated as 330.77, 326.92, and 323.08 mg/100 g in BLP, FLP, and SLP respectively. Similarly, Kaur [13] found polyphenol content in BLP as 326 mg/100 g. The polyphenol content of wheat flour was found to be 248.46 mg/100 g. Maushumi [22] and Kaur [23] reported polyphenol in wheat flour as 345 and 199 mg/100 g. Polyphenol content in tomato and potato was reported as 403.85 and 350 mg/100 g respectively.

The oxalate content is maximum in SLP followed by FLP (270 mg/100 g) and BLP (257.5 mg/100 g). A similar result was reported by Kaur [13] that oxalates content in BLP was found 263 mg/100 g. Oxalates content of wheat flour was 8.7 mg/100 g. Gopalan et al. [24] reported 8.16 mg/100 g oxalates in whole wheat on dry matter basis.

3.4 Iron Content

The total and iron content in dehydrated green leafy vegetables (GLVs) is presented in Table 4. The total iron content in the three samples of the dehydrated leaves i.e. BLP, FLP, and SLP was estimated as 111.33, 96.7, and 80.83 mg/100 g.

Soluble iron was found to be in the range of 1.09 mg/100 g in potato to 41.6 mg/100 g in BLP followed by FLP (36.25 mg/100 g) and SLP (31.5 mg/100 g). Kaur [13] obtained soluble iron in BLP to be 36.57 mg/100 g respectively.

It may be attributed to the high quantity of iron in dehydrated leaves powder of Bengal gram, fenugreek, and spinach. Among these three dehydrated samples, BLP contains the highest amount of iron. Goyle and Gujral [25] also reported an increase in the total iron content of raw mix biscuits of wheat and Bengal gram from 4.36 to 5.39 mg/100 g after 7.5 percent supplementation with colocasia leaves. Punia et al. [15] found 3.23 and 4.03 mg/100 g of iron in khondhra leaves supplemented Bengal gram dal and green gram dal, whereas 6.32 mg/100 g of in amaranthus leaves supplemented iron parantha, at different levels of supplementation. Khatonia [26] studied the formulation and evaluation of dehydrated greens incorporated value-added products aimed to increase the consumption of green leafy vegetables in the daily diet for this a series of laboratory experiments were carried out to find the nutritional constituents of some selected green

Table 4. Total, soluble, and ionizable iron content and% bioavailability of iron of dehydrated leaves (mg/100 g DM basis)

Dehydrated leaves	Total iron	Soluble iron	Ionizable iron	% Bio-availability
Bengal gram leaves powder (BLP)	111.83	41.6	14.93	7.51
Fenugreek leaves powder (FLP)	96.7	36.25	16.34	8.17
Spinach leaves powder (SLP)	80.83	31.5	17.94	8.93

leafy vegetables and after comparing the iron and calcium content of the dehydrated green leafy vegetables, Amaranthus spinosus, Talinum triangulare, and Chenopodium album were found to be higher in both iron and calcium content.

3.5 Ionizable Iron and *In vitro* iron Availability

The ionizable iron and *in vitro* iron availability content is presented in Table 4. Maximum ionizable iron content (17.94 mg/100 g) was estimated in SLP followed by FLP (16.34 mg/100 g) and BLP (14.93 mg/100 g). Kaur [13] reported that BLP and germinated wheat contain ionizable iron at 15.45 and 0.83 mg/100 g respectively. *In vitro* iron availability was reported maximum in SLP (8.93) followed by FLP (8.17) and BLP (7.51).

4. CONCLUSION

Dehydrating GLVs concentrates nutrients that provide adequate nutrition for optimal human well-being and productivity. The dehydrated GLVs are a rich source of dietary fiber which can be applied in the development of high-fiber and micronutrient-rich foods. Easy to preserve, feasible, convenient, and off-season availability are advantages of incorporating dehydrated GLVs in products. Dehydrated GLVs can be incorporated into traditional products at the household level or utilized in the formulation of processed foods at the industrial level. Value addition of food products with dehydrated GLVs can be advocated as a feasible food-based approach to combat micronutrient malnutrition. Green leaf powder has a longer shelf life and is easy to use in daily meals which enhances the value addition of food by adding culinary diversity. This study reported that the dried leaf powder is an excellent source of nutrients required for human well-being in combating iron deficiency anemia and other micronutrient deficiencies. The leaf powder can be a costeffective, suitable ingredient for improving the nutritional quality of food by value addition. Its use in diets should be encouraged and sustained.

DISCLAIMER (ARTIFICIAL INTELLIGENCE)

Author(s) hereby declare that NO generative AI technologies such as Large Language Models (ChatGPT, COPILOT, etc) and text-to-image generators have been used during writing or editing of manuscripts.

COMPETING INTERESTS

Author has declared that no competing interests exist.

REFERENCES

 Navarrete M O, Díaz C B, Cerda B S, Barahona T, Barrales F A, Roa Y M. Assessment of the Nutritional Value of Traditional Vegetables from Southern Chile as Potential Sources of Natural Ingredients Plant Foods Hum Nutr. 2021;76(4):523– 532.

DOI: 10.1007/s11130-021-00935-2

- 2. Gopalan C, Ramasastri B V, Balasubramaniam. Nutritive value of Indian foods. NIN, ICMR, Hyderabad; 2007.
- Bisla G, Archanna, Pareek S. Development of nutrient dense supplementary products for children by using locally available cereals, soy flour, Bengal gram leaves and cow pea leaves. Asian J. Plant Sci. Res. 2012;2:396-402.
- 4. Singh G, Kawatra A, Sehgal S. Nutritional composition of selected green leafy vegetables, herbs and carrots. Plant Foods Hum Nutr. 2001;56:359-64.
- Sarkar T, Salauddin M, Roy S, Chakraborty R, Rebezov M, Shariati MA, Thiruvengadam M, Rengasamy KR. Underutilized green leafy vegetables: frontier in fortified food development and nutrition. Critical Reviews in Food Science and Nutrition. 2023 Dec 20;63(33):11679-733.
- Adsure PR, Chavan UD. Effect of storage on calcium and iron content of cabinet dried fenugreek, spinach, and coriander leaves. The Pharma Innovation Journal. 2021;10(11):1654-7.

- Pande V K, Sonune A V, Philip S K. Solar drying of coriander and methi. J Food Sci Tech. 2000;37:110-113.
- Arasaretnam A, Kiruthika A, Mahendran T. Nutritional and mineral composition of selected green leafy vegetables. Ceylon Journal of Science. 2018;47(1):35-41.

DOI: http://doi.org/10.4038/cjs.v47i1.7484

- 9. Chauhan SK, Sharma C R. Development of instant dehydrated saag, Beverage and Food World. 1993;20:25-26.
- Gupta S, Gowri B S, Lakshmi A J, Prakash J. Retention of nutrients in green leafy vegetables on dehydration. Journal of Food Science and Technology. 2013;50:918:25.
- AOAC. Official Method of Analysis. Association of Official Analytical Chemist, 17th ed. Washington DC; 2000.
- 12. AOAC. Official Method of Analysis.Association of Official Analytical Chemists. Washington, DC; 1985.
- 13. Kaur G. Development of Food Supplements to combat deficiency of vitamin A and iron. Ph.D. Dissertatioin Punjab Agricultural University Ludhiana, India; 2011.
- Bedi. Development of recipes to enhance the bioavailability of iron from mungbean (*Vigina radiata*). M. Sc. thesis, Punjab Agricultural University Ludhiana; 2004.
- 15. Punia D, Yadav S K, Gupta M, Khetarpaul N. Nutrient composition of Amaranth (*Amaranthus tricolor*) and Kondhara (*Digeria arvensis*) leaves and their products. J Fd Sci Technol. 2004;41:563-66.
- 16. Reema, Hira C K, Sadana B. Nutritional evaluation of supplementary foods prepared from germinated cereal and legumes. J Fd Sci Technol. 2004;41:627-29.
- 17. Lakshmi B, Vimala V. Nutritive value of dehydrated green leafy vegetable powders. J Food Sci Tech. 2000;37:465-71.

- Bhama S. Effect of various processing on the availability of nutrients from Bengal gram products. M.Sc. thesis, Punjab Agricultural University Ludhiana, India; 1999.
- Waseem M, Akhtar S, Manzoor M F, Mirani A A, Ali Z, Ismail T, Ahmad N, Karrar N. Nutritional characterization and food value addition properties of dehydrated spinach powder. Food Sci Nutr. 2021;9(2):1213– 1221. DOI: 10.1002/fsn3.2110

20. Yadav K and Sehgal S. Effect of home processing on total and extractable calcium and zinc content of spinach (*Spinacia oleracia*) and amaranth (*Amaranthus trcocolor*). Plant Fds Human Nutr. 1995;48:65-72.

- 21. Kaur T J, Kochar G K. Organoleptic evaluation and retention of vitamin C in commonly consumed food preparations using underexploited greens. Indian J Nutr. Diet. 2005;42:425-31.
- 22. Maushmi. Nutritive evaluation of selected fermented foods of Punjab. M.Sc. thesis, Punjab Agricultural University, Ludhiana, Punjab, India; 1997.
- Kaur H. Effect of domestic processing on mineral bioavailability from wheat (Triticum aestivum) and its preparations. Ph.D. Dissertatioin, Punjab Agricultural University, Ludhiana, Punjab, India; 1997.
- 24. Gopalan C, Ramasastri B V, Balasubramaniam. Nutritive value of Indian foods. NIN, ICMR, Hyderabad; 2012.
- 25. Goyal, Gujral S. Nutrient composition of mixes and biscuits prepared from malted and raw wheat and Bengal gram grains with and without colocasia leaf powder. The Ind J Dietet. 1992a;33:258-62.
- Khatoniar S, Barooah M S, Das M. Formulation and Evaluation of Dehydrated Greens Incorporated Value-Added Products. Int. J. Curr. Microbiol. App. Sci. 2018;7(06):94-102. DOI:https://doi.org/10.20546/ijcmas.2018.7 06.013

Disclaimer/Publisher's Note: The statements, opinions and data contained in all publications are solely those of the individual author(s) and contributor(s) and not of the publisher and/or the editor(s). This publisher and/or the editor(s) disclaim responsibility for any injury to people or property resulting from any ideas, methods, instructions or products referred to in the content.

© Copyright (2024): Author(s). The licensee is the journal publisher. This is an Open Access article distributed under the terms of the Creative Commons Attribution License (http://creativecommons.org/licenses/by/4.0), which permits unrestricted use, distribution, and reproduction in any medium, provided the original work is properly cited.

Peer-review history: The peer review history for this paper can be accessed here: https://www.sdiarticle5.com/review-history/122022